

8W to 500W ARM-K[®] series







Features

- Full range of output power from 8W to 500W
- High linearity
- · Redundant ready with no external controller
- Full M&C capability via RS485 or Ethernet port
- Forward and Reflected power monitoring
- Output Sample Port
- Redundant Systems shipped fully tested
- Infinite VSWR protection with automatic high reflected power shutdown
- Built-in Receive Reject Filter
- Power factor correction
- CE marking

Overview

Advantech AMT Ku-Band line of Amplifiers and BUCs are intended for satellite up-link applications. The design of these units is based on Advantech's proven techniques resulting in high linearity and operating efficiency. Conservative thermal design contributes to the high MTBF for these units. Full monitor and control is provided via the serial or Ethernet ports. Special features such as automatic over-temperature shutdown and high-reflected power protection contribute to a trouble free operation.

Advantech also offers the SUMMIT modular SSPA system for either indoor or outdoor applications.

The full set of accessories made available will facilitate the integration of these units in any application.

The ARM-K series 19" rackmount SSPA/SSPB (BUC) is available in output power from 16W to 500W. Higher power operation may be provided using external phase combining techniques offering an output power up to 800W.

Please contact factory for more details.

Options

- 1:1 or 1:2 Redundant configuration
- Phase combined systems for higher power
- L-Band input (SSPB/BUC operation)
- SNMP interface

Accessories

- Mounting slides
- Remote M&C panel

Redundancy

Advantech AMT Ku-Band line of Amplifiers and BUCs may be configured to operate in 1:1 or 1:2 redundancy mode. No extra controller is required for the redundancy operation as the built-in controller in each unit provides this function. For 1:1 redundancy operation, in addition to the two units (operating and standby) a special redundancy kit is required. For 1:2 redundancy operation another redundancy kit is needed in addition to the three units. The kits include the waveguide switches, terminations, splitter, interconnecting cable assemblies and mounting frames.

All redundancy systems are delivered fully assembled, integrated, and tested.

Ku-Band Rack-mount SSPA/SSPB



Technical Specifications

Table A

Band*	RF Band (GHz)	L-Band Input for BUC (MHz)	LO for BUC (GHz)	Output Power (W)
KS	14.0 – 14.50	950 – 1450	13.05	8 - 500
KX	13.75 – 14.50	950 – 1700	12.80	8- 500*
KL	12.75 - 13.25	950 – 1450	11.80	8- 200

^{*}Other frequency sub-bands are available. Please consult factory.

Table B

SSPA/SSPB (BUC) Line

Rated Power	PsatdBm	Bm P1dB Gain (dB) (minimum)		Availability in this series		Power consumption	Weight	Dimensions Outline		
W		ubili	SSPA	BUC	KS	KX	KL	W (nominal)		Outilile
W8	+39	+38	+49	+59	√	\ √	√	170	37.5 lbs (17 kg)	3RU Outline #1
10W	+40	+39	+50	+60	\ \	\ √	$$	180		
12W	+41	+40	+51	+61	√ √	\ √	$$	200		
16W	+42	+41	+52	+62	√ √	\ √	$$	250		
20W	+43	+42	+53	+63	√ √	\ √	$$	300		
25W	+44	+43	+54	+64	√	√	√	350		
30W	+45	+44	+55	+65	V	V		550	66 lbs(30kg)	4RU Outline #2
40W	+46	+45	+56	+66	V	V		800		
50W	+47	+46	+57	+67	V	V		900		
60W	+48	+47	+58	+68	V	V		950		
80W	+49	+48	+59	+69	V	V	-	1000		
100W	+50	+49	+60	+70	V	V	-	1100	99	5RU
125W	+51	+50	+61	+71	V	√	√	1400	lbs(45kg)	Outline #3
150W	+52	+51	+62	+72	√	√	-	1700		
200W	+53	+52	+63	+73	V	1	√	2000	198 lbs(90kg)	8RU Outline #4
250W	+54	+53	+64	+74	√	1	-	2200		
300W	+55	+54	+65	+75	V	1	-	3500		+2RU for
400W	+56	+55	+66	+76	V	1	-	4500		power
500W	+57	+56	+67	+77	V	√	-	5500		supply shelf



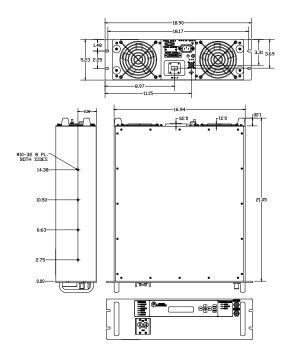
Ku-Band Rack-mount SSPA/SSPB

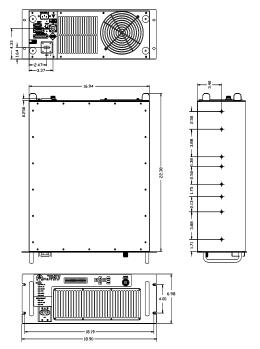
General Specifications

Operating Frequency	See table A				
L-Band input (BUC)	See table A				
Output Power	See table B				
Gain	See table B				
Gain adjustment range	20 dB in 0.1 dB steps				
Gain flatness over full band	SSPA ± 1dB max S	SPB ± 1.5 dB max			
Gain slope over 40 MHz	SSPA ± 0.3 dB max S	SPB ± 0.% dB max			
Gain variation over temperature	± 1.0 dB max @ center frequ	ency			
Input Impedance and VSWR	50 Ω SSPA 1.3:1 S	SPB (BUC) 1.4:1			
Output VSWR	1.25:1	,			
Noise power density	-70 dBm/Hz in Transmit Band	d,			
·	-145 dBm/Hz in Receive Ban	id (10.95 – 12.75 GHz)			
Spurious at P1dB	-65 dBc max				
Harmonics	-40 dBc @ P1dB, -50 dBc @	P1dB -3 dB max			
AM/PM conversion	2.5%dB at P1dB				
Third order intermod (two tones)	-25 dBc at 3 dB total back-off	f from rated P1dB			
,	(-23dBc max for 500W KX ur	nit)			
Group delay	Linear 0.02 nsec/l				
	Parabolic 0.003 nsec	c/MHz ² max			
	Ripple 1 nsec p-p	max			
Residual AM Noise	0 – 10 kHz -45 dBc				
	10 kHz - 500 kHz-20 (1.25 +	log F) dBc F = Frequency in kHz			
	500 kHz – 1 MHz -80 dBc				
SSPB (BUC)					
Local Oscillator frequency	See table A				
Reference frequency		⁻⁸ over temp range			
	9 0	⁻⁷ /year			
Phase Noise	-60 dBc/Hz at 10Hz	-85 dBc/Hz at 10 kHz			
	-65 dBc/Hz at 100Hz	-95 dBc/Hz at 100 kHz			
	-75 dBc/Hz at 1000Hz				
External Reference Frequency	-115 dBc/Hz at 10Hz	-150 dBc/Hz at 10 kHz			
phase noise (max)	-135 dBc/Hz at 100Hz	-160 dBc/Hz at 100 kHz			
	-148 dBc/Hz at 1000Hz				
Weight & Dimensions	See table B				
AC input voltage	Up to 125W output power	95 - 265 VAC, 47-63 Hz,			
	45014	Option 48V DC			
0 11 1	150W output power and high	er 220VAC 47 – 63 Hz			
Cooling system	Forced air with front intake				
Interfaces		type female			
		type female			
	· · · · · · · · · · · · · · · · · · ·	/R75			
		EC 320 inlet -sub 9S			
	· ·	-sub 95 -sub 9S			
		-sub 93 J45			
Environmental		0°C to +50 °C			
Liiviioiiiileiilai		-55°C to +85 °C			
	Humidity 5% to 95% non-condensing Altitude 10,000' AMSL, derated by 2 °C/1000' from AMSL				

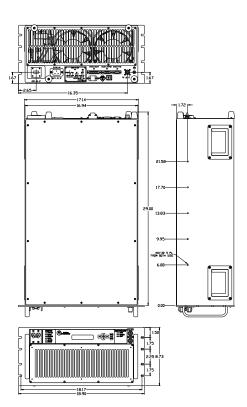


Ku-Band Rack-mount SSPA/SSPB

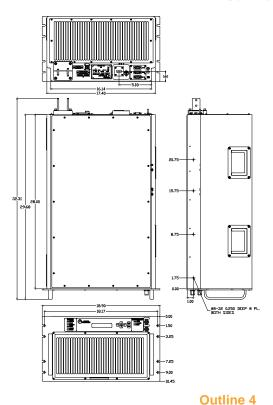




Outline 1



Outline 2



Outline 3

NORTH AMERICA

Tel: + 1 703 788-6882 Fax: +1 703 788-6511

info.usa@advantechwireless.com

CANADA

Tel: +1 514 420-0045 Fax: +1 514 420-0073

info.canada@advantechwireless.com

EUROPE UNITED KINGDOM

Tel: +44 1480 357 600 Fax: +44 1480 357 601 info.uk@advantechwireless.com

RUSSIA & CIS Tel: +7 495 967 1859 Fax: +7 495 967 30 24 info.russia@advantechwireless.com

SOUTH AMERICA

Tel: +55 11 3054 5701 Fax: +55 11 5041 4026 info.brazil@advantechwireless.com

Tel: +54 11 4731 1034 Cel: +54 911 4492 5601

info.argentina@advantechwireless.com

An ISO 9001: 2008 Company



Ref.: PB-ARMA-Ku-8-500-11055